



YDX-TORC
PB65YTL (X1M1) USA
PB65YTM (X1M2) USA
PB65YTS (X1M3) USA



|--|

PB65YTL
PB65YTM/PB65YTS
PARTS CATALOGUE
©2018 by Yamaha Motor Co., Ltd.
1st edition, June 2018
All rights reserved.
Any reprinting or unauthorized use without the written permission of Yamaha Motor Co., Ltd.
is expressly prohibited.
Printed in Japan.

FOREWORD

This Parts Catalogue is related to the parts for the model(s) on the cover page. When you are ordering replacement parts, please refer to this Parts Catalogue and quote both part numbers and part names correctly.

 Modifications or additions which have been made after the issue of the Parts Catalogue will be announced in the Parts News.

It is advisable that you make the necessary corrections to the Parts Catalogue according to the Parts News.

2. Abbreviations

The following abbreviations are used in this Parts Catalogue.

"UR" Use specified parts number.

"UN" Use as many as needed.

"AP" Alternate Parts

"LM" Locally Made (Parts need to be ordered locally)

"F#" Frame No. (Applicable machine No.)

"O/S" Over Size

- 3. The number of components for assembly
 - Parts, which are to be supplied in an assembly, are listed with a dot (.) in front of the part name as shown below.
 - The numeral appearing to the right of each component part indicates the quantity of parts for each assembly unit.

PART NO.	DESCRIPTION	Q'TY REMARKS
2F5-83310-60	FRONT FLASHER LIGHT ASSY	2
115-83311-60	.BULB (6V-18W)	1

4. Applicable colours of graphics are represented in the "REMARKS" as shown below.

PART NO.	DESCRIPTION	Q'TY	REMARKS
2N4-24110-00-X	5 FUEL TANK COMP.	2	MXR
3J1-24240-10	.GRAPHIC, FUEL TANK	1	FOR MXR

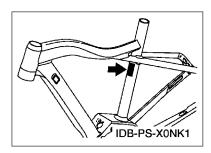
5. Note that the illustrations for reference in finding parts numbers are not to be used for assembling. When assembling, please use the applicable service manual.

6. The asterisk (*) before a reference number indicates modified items after the first edition.

FOREWORD

7. Applicable Serial No.

Frame Serial No.



8. Applicable Colour Code (The (*) mark shows Model colour.)

Abbreviation	Colour Name	Colour Code
MLN3(*)	MAT LIGHT GRAY 3	1715

9. Applicable Starting Serial No.

Engine Serial No.

Serial No.	Name Of Q'ty Column	Model Code
X1M1-0001001	X1M1	X1M1
X1M2-0001001	X1M2	X1M2
X1M3-0001001	X1M3	X1M3

CONTENTS

POWER UNIT	1
FRAME	3
SIDE COVER	4
SEAT & CARRIER	5
FRONT WHEEL	6
REAR WHEEL	7
STEERING HANDLE & CABLE	8
ELECTRICAL 1	9
ELECTRICAL 2	10
INDEX	
NUMERICAL INDEX	11

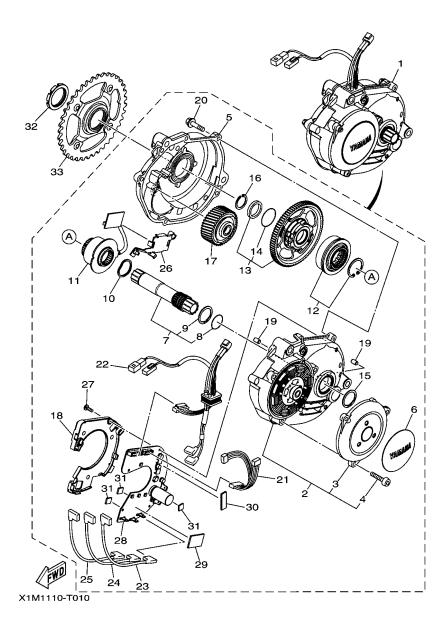


FIG. 1 POWER UNIT

· · ·	. · · · · · · · · · · · · · · · · · · ·						
REI NO	PART NO.	DESCRIPTION	X1M1	X1M2	X1M3		REMARKS
1	X1M-17061-10	DRIVE UNIT ASSY	1	1	1		
2	X0P-81890-01	.MOTOR ASSY	1	1	1		
3	X0P-87153-01	COVER, STATOR	1	1	1		
4	92014-05016	BOLT, BUTTON HEAD	3	3	3		
5	X0P-17510-01	.HOUSING COMP.	1	1	1		
6	X94-15490-10	.COVER ASSY	1	1	1	 	
7	X0P-17421-10	.AXLE, DRIVE	1	1	1		
8	93210-22010	O-RING	1	1	1		
9	99009–24800	CIRCLIP	1	1	1		
10	90206–24001	.WASHER, WAVE	1	1	1		
11	X0P-17062-00	.TORQUE SENSOR ASSY	1	1	1	 	
12	X0P-16180-00	ONE WAY BOSS COMP.	1	1	1		
13	X0P-16570-00	.CLUTCH BOSS ASSY	1	1	1		
14	93210–32006	O-RING	1	1	1		
15	99009–24800	.CIRCLIP	1	1	1		
16	93410–22098	.CIRCLIP	1	1	1	 	
17	X0P-17840-00	.DRIVEN GEAR ASSY	1	1	1		
18	X1R-17524-00	.HOLDER	1	1	1		
19	93606–10227	.PIN, DOWEL	2	2	2		
20	90105-05029	.BOLT, FLANGE	5	5	5		
21	X0P-86171-00	.WIRE, LEAD 1	1	1	1	 	
22	X1M-86172-10	.WIRE, LEAD 2	1	1	1		
23	X0P-86173-00	.WIRE, LEAD 3	1	1	1		
24	X0P-86174-00	.WIRE, LEAD 4	1	1	1		
25	X0P-86175-00	.WIRE, LEAD 5	1	1	1		
26	X0P-17822-00	.HOLDER, SENSOR	1	1	1	 	
27	90164-03009	.SCREW, TAPPING	4	4	4		
						 	l

1

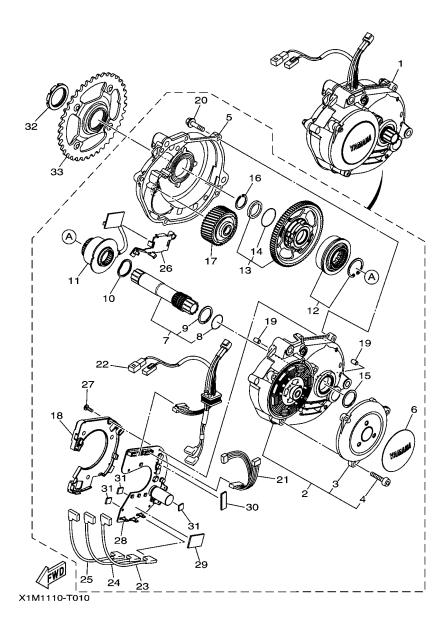


FIG. 1 POWER UNIT

REF. PART NO. NO.	DESCRIPTION	X1M1	X1M2	X1M3		REMARKS
28 X1M-86212-10	.CONTROLLER ASSY	1	1	1		
29 X0P-8A8B0-10	.SHEET	1	1	1		
30 X0P-8A8B1-10	.SHEET 1	1	1	1		
31 X0P-8A8B2-10	.SHEET 2	3	3	3		
32 X0P-17463-00	NUT, LOCK	1	1	1		
33 X1M-E7452-00	SPROCKET, DRIVE	1	1	1		

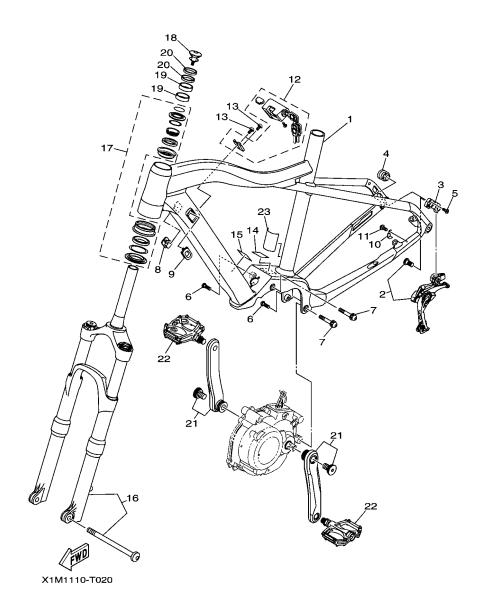


FIG. 2 FRAME

FIC	a. 2 FRANE						
REI NO	PARTNO.	DESCRIPTION	X1M1	X1M2	X1M3		REMARKS
1	X1M-F1110-00-P0	FRAME COMP.	1				FOR MLN3
	X1M-F1110-10-P0	FRAME COMP.		1			FOR MLN3
	X1M-F1110-20-P0	FRAME COMP.			1		FOR MLN3
2	X1M-F535B-00	REAR DERAILLER	1	1	1		
3	X1M-F114D-00	BRACKET DERAILLER, REAR	1	1	1		
4	X1M-F112K-00	BRACKET 5	1	1	1		
5	X1M-F11C6-00	SCREW 2	2	2	2		
6	X1M-F2125-00	BOLT	2	2	2		
7	X1M-F2125-10	BOLT	2	2	2		
8	X1M-F1719-10	GROMMET	1	1	1		
9	X1M-F1719-30	GROMMET	1	1	1		
10	X1M-F256L-00	BRACKET	1	1	1		
11	X1M-F11C7-00	SCREW 3	1	1	1		
12	X1M-H256A-00	LOCK COMP.	1	1	1		
13	X1M-F11C8-00	SCREW 4	2	2	2		
14	X1M-H4306-00	LABEL, CAUTION	1	1	1		
15	X1M-F2298-00	LABEL, CAUTION	1	1	1		
16	X1M-F3780-00	FORK COMP. 1	1				
	X1M-F3780-10	FORK COMP. 1		1			
	X1M-F3780-20	FORK COMP. 1			1		
17	X1M-F341A-00	STEERING SET	1	1	1		
18	X1M-F287K-00	CAP ASSY	1	1	1		
19	X0N-F3363-00	COLLAR 1	2	2	2		
20	X0N-F3364-00	COLLAR 2	2	2	2		
21	X1M-F781A-00	CRANK SET	1	1	1		
22	X1M-F785A-00	PEDAL SET	1	1	1	l	
23	X1M-F11A5-00	LABEL INFORMATION	1	1	1		
			-				 -

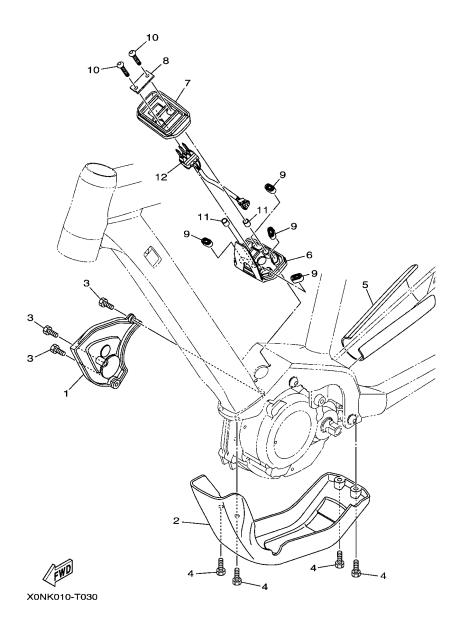


FIG. 3 SIDE COVER

FIG. 3 SIDE COV	/En					
REF. PART NO.	DESCRIPTION	X1M1	X1M2	X1M3	REM	ARKS
1 X1M-F1711-00	COVER, SIDE 1	1	1	1		
2 X1M-F2863-00	COVER, UNDER	1	1	1		
3 X1M-F1738-00	BOLT	3	3	3		
4 X1M–F1739–00	BOLT	4	4	4		
5 X1M-F2825-00	PROTECTOR 1	1	1	1		
6 X94–82154–00	CASE	1	1	1		
7 X94–82164–00	CASE 2	1	1	1		
8 X94–21543–10	PLATE 1	1	1	1		
9 X94–2113B–10	DAMPER	4	4	4		
10 90111-05047	BOLT,HEX. SOCKET BUTTON	2	2	2		
11 90387–06303	COLLAR	2	2	2		
12 X94-87234-30	PLUG, D.C.RECEPTACLE	1	1	1	3P, L=2	00mm
			ļ	ļ		

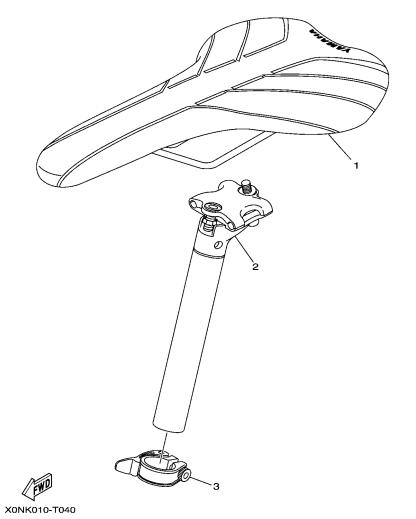


FIG. 4 SEAT & CARRIER

EF. PART	NO.		DESCRIP	TION		X1M1	X1M2	11M3		REMARKS
1 X1M–F4910–	00	SADDLE AS	SY			1	1	1		
2 X1M-F4921-	01	PILLAR, SEA	AT			1				
X1M-F4921-	11	PILLAR, SEA	AT				1			
X1M-F4921-	20	PILLAR, SEA	ΛT					1		
3 X1M-F4720-	00	SEAT BAND	ASSY			1	1	1		
					 	ļ			 	
					 	ļ			 	
					 	 -			 	ļ

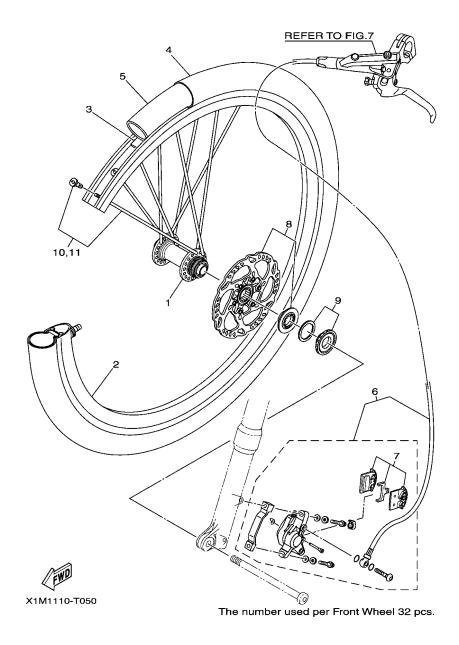


FIG. 5 FRONT WHEEL

FIC	a. 5 FRONT	WHEEL					
REI NO			X1M1	X1M2	X1M3		REMARKS
1	X1M-F5110-00	HUB ASSY, FRONT	1	1	1		
2	X1M-F5144-00	RIM	1	1	1		
3	X1M-F510U-00	BAND, RIM	1	1	1		
4	X1M-F510S-00	TIRE	1	1	1		
5	X1M-F510T-00	TUBE	1	1	1		
6	X1M-F510E-00	BRAKE ASSY	 1	1	1	 	
7	X1M-F5130-10	.BRAKE SHOE COMP.	1	1	1		
8	X1M-F582T-00	DISC, BRAKE (LEFT)	1	1	1		
9	X1M-F5413-00	NUT, LOCK	1	1	1		
10	X1M-F5106-01	SPOKE SET, FRONT 1	1	1	1		Spoke16,Nipple16
11	X1M-F5107-01	SPOKE SET, FRONT 2	 1	1	1	 	Spoke16,Nipple16
			 			 	*

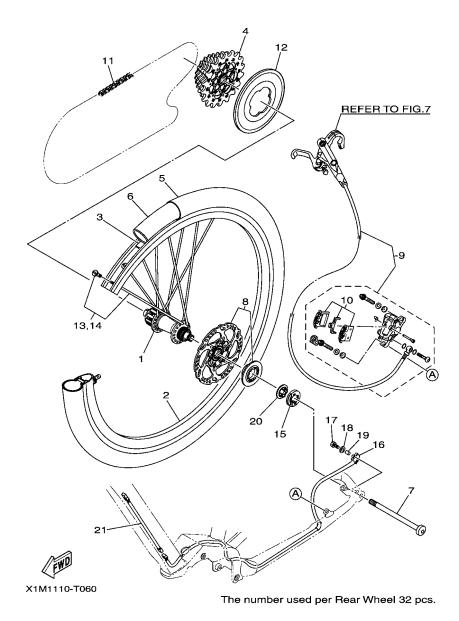


FIG. 6 REAR WHEEL

FIC	a. 0	REAR WIT	EEL					
RE NO		PART NO.	DESCRIPTION	X1M1	X1M2	X1M3		REMARKS
1	X1M-F	5310–00	HUB ASSY	1	1	1		
2	X1M-F	5144-00	RIM	1	1	1		
3	X1M-F	=510U-00	BAND, RIM	1	1	1		
4	X1M-F	5410-00	RR. WHEEL SPROCKET COMP.	1	1	1		
5	X1M-F	=510S-00	TIRE	1	1	1		
6	X1M-F	510T-00	TUBE	1	1	1	 	
7	X1M-F	=533B-00	THROUGH AXLE BOLT ASSY.,RR.	1	1	1		
8	X1M-F	=582T-00	DISC, BRAKE (LEFT)	1	1	1		
9	X1M-F	- 5701–30	REAR BRAKE ASSY	1	1	1		
10	X1M-F	- 5130–10	.BRAKE SHOE COMP.	1	1	1		
11	X1M-F	53C0-00	CHAIN	1	1	1	 	
12	X1M-F	=531C-00	PROTECTOR, SPOKE	1	1	1		
13	X1M-F	- 5305–01	SPOKE SET, REAR 1	1	1	1		Spoke16,Nipple16
14	X1M-F	5306–01	SPOKE SET, REAR 2	1	1	1		Spoke16,Nipple16
15	X1M-8	3352Y-00	MAGNET COMP.	1	1	1		
16	X1M-8	31670–00	PICK-UP ASSY	1	1	1	 	l
17	91317	-03012	BOLT,HEX.SOCKET HEAD	1	1	1		
18	92907	-03200	WASHER	1	1	1		
19	X0N-8	33522-00	COLLAR	1	1	1		
20	X1M-8	35557–00	HOLDER	1	1	1		
21	X1M-8	31515–00	LEAD WIRE ASSY	1	1	1	 	
				ļ	l		 	l

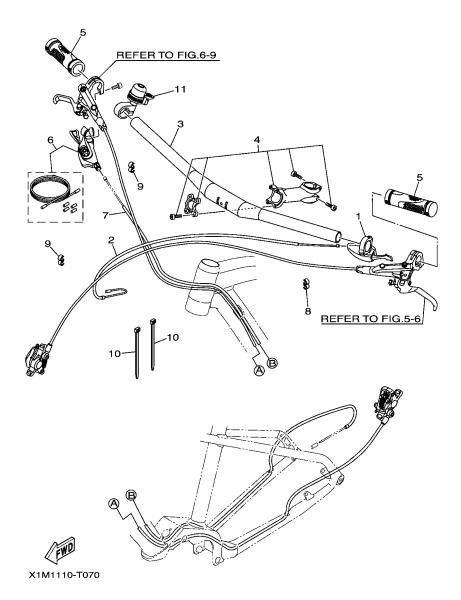


FIG. 7 STEERING HANDLE & CABLE

FIG. 7 STEERING HANDLE & CABLE										
REF. PART NO.	DESCRIPTION	XIMI	X1M2	X1M3		REMARKS				
1 X1M-F175K-00	LEVER, LOCK	1		_						
2 X1M-F2463-00	CABLE, CONTROL 1	1	1	1						
3 X1M-F6112-00	BAR, HANDLE	1	1	1						
4 X1M-F6126-10	STEM, HANDLE	1	1	1						
5 X1M-F6201-00	GRIP SET	1	1	1						
6 X1M-F6411-00	SHIFT LEVER ASSY		1	1						
7 X1M–F632K–10	WIRE, OUTER 1	1	1	1						
8 X1M-F6391-10	CLIP, CABLE	1	1	1						
9 X0N-F6392-00	CLIP, CABLE 2	2	2	2						
10 X1M-F1999-00	CLAMP, WIRE HARNESS	2	2	2						
11 X0N-H3382-10	BELL		1	1						
				ļ						
			·	ļ						

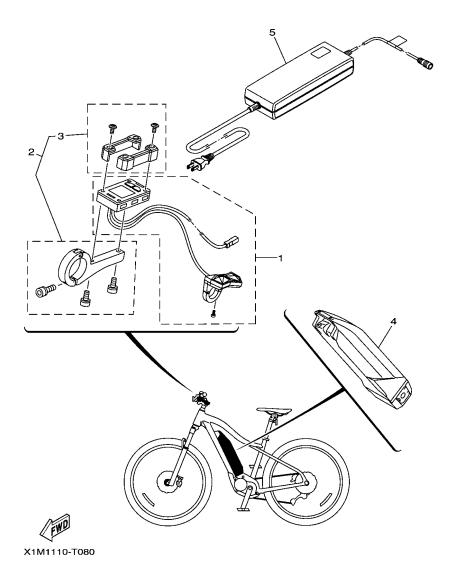


FIG. 8 ELECTRICAL 1

REF. PART NO.	DESCRIPTION	X1M1	X1M2	X1M3		REMARKS
1 X1M-83500-00	METER ASSY	1	1	1		
2 X0P-835B0-00	METER COVER KIT	1	1	1		
3 X1M-87278-00	.COVER, METER	1	1	1		
4 X1M-82110-10	BATTERY ASSY	1	1	1		
5 X1M-8210C-00	BATTERY CHARGER ASSY	1	1	1		
		 			 ļ	

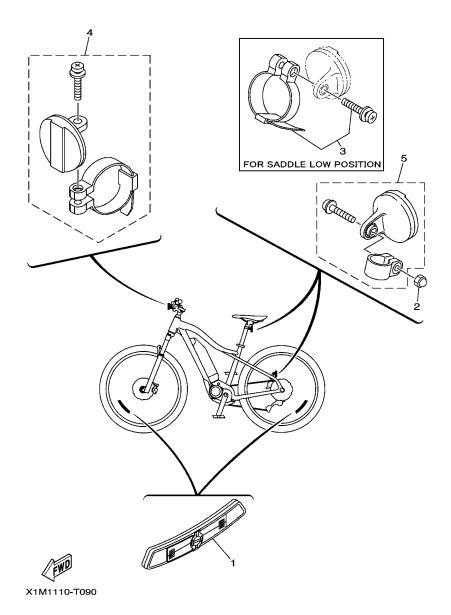


FIG. 9 ELECTRICAL 2

REF. PART NO.	DESCRIPTION		X IMZ	X1M3	REMARKS
1 X0N-H4323-00	REFLECTOR	2		2	
2 X0U-F4681-00	NUT, CAP	1	1	1	
3 X0N-H3836-10	BAND	1	1	1	
4 X0N-H5120-00	FRONT REFLECTOR ASSY 2	1			
5 X0N-H5140-00	REAR REFLECTOR ASSY	1			
					 <u> </u>
		 			 l

NUMERICAL INDEX

PART NO.	REF.	PART NO.	REF.	PART NO.	REF.	PART NO.	REF.	PART NO.	REF.	PART NO.	REF.
	NO.		NO.		NO.		NO.		NO.		NO.
X94-15490-10	1 – 6	X1M-F1719-10	2 - 8	X1M-F5413-00	5 - 9						
X0P-16180-00	1 – 12	X1M-F1719-30	2 - 9	X1M-F5701-30	6 - 9						
X0P-16570-00	1 - 13	X1M-F1738-00	3 - 3	X1M-F582T-00	5 - 8						
X1M-17061-10	1 – 1	X1M-F1739-00	3 - 4		6 - 8						
X0P-17062-00	1 – 11	X1M-F175K-00	7 – 1	X1M-F6112-00	7 – 3						
X0P-17421-10	1 – 7	X1M-F1999-00	7 - 10	X1M-F6126-10	7 – 4						
X0P-17463-00	1 - 32	X1M-F2125-00	2 - 6	X1M-F6201-00	7 – 5						
X0P-17510-01	1 – 5	X1M-F2125-10	2 - 7	X1M-F632K-10	7 – 7						
X1R-17524-00	1 – 18	X1M-F2298-00	2 - 15	X1M-F6391-10	7 – 8						
X0P-17822-00	1 – 26	X1M-F2463-00	7 – 2	X0N-F6392-00	7 - 9						
X0P-17840-00	1 – 17	X1M-F256L-00	2 - 10	X1M-F6411-00	7 – 6						
X94-2113B-10	3 - 9	X1M-F2825-00	3 - 5	X1M-F781A-00	2 - 21						
X94-21543-10	3 - 8	X1M-F2863-00	3 - 2	X1M-F785A-00	2 - 22						
X1M-81515-00	6 - 21	X1M-F287K-00	2 – 18	X1M-H256A-00	2 - 12						
X1M-81670-00	6 – 16	X0N-F3363-00	2 - 19	X0N-H3382-10	7 – 11						
X0P-81890-01	1 – 2	X0N-F3364-00	2 - 20	X0N-H3836-10	9 – 3						
X1M-8210C-00	8 - 5	X1M-F341A-00	2 - 17	X1M-H4306-00	2 - 14						
X1M-82110-10	8 – 4	X1M-F3780-00	2 - 16	X0N-H4323-00	9 – 1						
X94-82154-00	3 – 6	X1M-F3780-10	2 - 16	X0N-H5120-00	9 – 4						
X94-82164-00	3 - 7	X1M-F3780-20	2 - 16	X0N-H5140-00	9 - 5						
X1M-83500-00	8 – 1	X0U-F4681-00	9 – 2	90105-05029	1 - 20						
X0N-83522-00	6 – 19	X1M-F4720-00	4 - 3	90111-05047	3 - 10						
X1M-8352Y-00	6 - 15	X1M-F4910-00	4 - 1	90164-03009	1 – 27						
X0P-835B0-00	8 – 2	X1M-F4921-01	4 – 2	90206–24001	1 - 10						
X1M-85557-00	6 - 20	X1M-F4921-11	4 - 2	90387-06303	3 – 11						
X0P-86171-00	1 – 21	X1M-F4921-20	4 - 2	91317-03012	6 – 17						
X1M-86172-10	1 - 22	X1M-F5106-01	5 – 10	92014-05016	1 – 4						
X0P-86173-00	1 - 23	X1M-F5107-01	5 – 11	92907-03200	6 - 18						
X0P-86174-00	1 - 24	X1M-F510E-00	5 – 6	93210-22010	1 – 8						
X0P-86175-00	1 - 25	X1M-F510S-00	5 – 4	93210-32006	1 – 14						
X1M-86212-10	1 – 28		6 - 5	93410-22098	1 – 16						
X0P-87153-01	1 – 3	X1M-F510T-00	5 - 5	93606-10227	1 - 19						
X94-87234-30	3 - 12		6 - 6	99009-24800	1 – 9						
X1M-87278-00	8 - 3	X1M-F510U-00	5 – 3		1 – 15						
X0P-8A8B0-10	1 - 29		6 - 3								
X0P-8A8B1-10	1 - 30	X1M-F5110-00	5 – 1								
X0P-8A8B2-10	1 - 31	X1M-F5130-10	5 – 7								
X1M-E7452-00	1 - 33		6 - 10								
X1M-F1110-00-P0	2 – 1	X1M-F5144-00	5 – 2								
X1M-F1110-10-P0	2 - 1		6 - 2								
X1M-F1110-20-P0	2 - 1	X1M-F5305-01	6 - 13								
X1M-F112K-00	2 - 4	X1M-F5306-01	6 - 14								
X1M-F114D-00	2 - 3	X1M-F5310-00	6 - 1								
X1M-F11A5-00	2 - 23	X1M-F531C-00	6 - 12								
X1M-F11C6-00	2 - 5	X1M-F533B-00	6 - 7								
X1M-F11C7-00	2 - 11	X1M-F535B-00	2 - 2								
X1M-F11C8-00	2 - 13	X1M-F53C0-00	6 - 11								
X1M-F1711-00	3 - 1	X1M-F5410-00	6 - 4								