



YDX-MORO Pro PB65MPL(X1V1)USA **PB65MPM**(X1V2)USA **PB65MPS**(X1V3)USA



1VX1V-110E1

PB65MPL

PB65MPM/PB65MPS PARTS CATALOGUE ©2020 by Yamaha Motor Co., Ltd. 1st edition, October 2020 All rights reserved. Any reprinting or unauthorized use without the written permission of Yamaha Motor Co., Ltd. is expressly prohibited. Printed in Japan.

FOREWORD

This Parts Catalogue is related to the parts for the model(s) on the cover page. When you are ordering replacement parts, please refer to this Parts Catalogue and quote both part numbers and part names correctly.

1. Modifications or additions which have been made after the issue of the Parts Catalogue will be announced in the Parts News.

It is advisable that you make the necessary corrections to the Parts Catalogue according to the Parts News.

2. Abbreviations

The following abbreviations are used in this Parts Catalogue.

- "UR" Use specified parts number.
- "UN" Use as many as needed.
- "AP" Alternate Parts
- "LM" Locally Made (Parts need to be ordered locally)
- "F#" Frame No. (Applicable machine No.)
- "O/S" Over Size
- 3. The number of components for assembly
 - Parts, which are to be supplied in an assembly, are listed with a dot (.) in front of the part name as shown below.
 - The numeral appearing to the right of each component part indicates the quantity of parts for each assembly unit.

PART NO.	DESCRIPTION	Q'TY REMARKS
2F5-83310-60	FRONT FLASHER LIGHT ASSY	2
115-83311-60	.BULB (6V–18W)	1

4. Applicable colours of graphics are represented in the "REMARKS" as shown below.

PART NO.	DESCRIPTION	Q'TY	REMARKS
2N4-24110-00-X5	5 FUEL TANK COMP.	2	MXR
3J1-24240-10	.GRAPHIC, FUEL TANK	1	FOR MXR

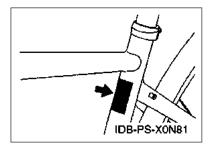
5. Note that the illustrations for reference in finding parts numbers are not to be used for assembling. When assembling, please use the applicable service manual.

6. The asterisk (*) before a reference number indicates modified items after the first edition.

FOREWORD

7. Applicable Serial No.

Frame Serial No.



8. Applicable Colour Code (The (*) mark shows Model colour.)

Abbreviation	Colour Name	Colour Code
BNM8	BLUISH GRAY METALLIC 8	1826
DPBM1C(*)	DARK PURPLISH BLUE METALLIC 1C	1825

9. Applicable Starting Serial No.

Engine Serial No.

Serial No.	Name Of Q'ty Column	Model Code
X1V1-0001001	X1V1	X1V1
X1V2-0001001	X1V2	X1V2
X1V3-0001001	X1V3	X1V3

CONTENTS

POWER UNIT	1
FRAME	
FRAME 2	4
FRAME 3	5
SIDE COVER	6
SEAT & CARRIER	7
FRONT WHEEL	8
REAR WHEEL	9
STEERING HANDLE & CABLE	
ELECTRICAL 1	11
ELECTRICAL 2	12
INDEX	

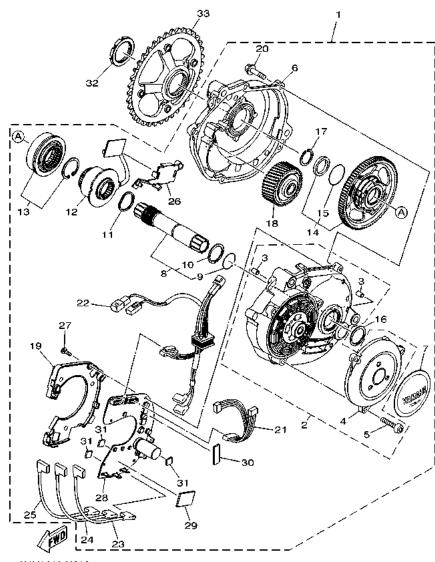


FIG. 1 POWER UNIT

RE NO	PARLNO.	DESCRIPTION	X1V1	X1V2	X1V3		REMARKS
	X1V-17061-11	DRIVE UNIT ASSY	1	1	1		
2	X0P-81890-10	.MOTOR ASSY	1	1	1		
3	93606–10227	PIN, DOWEL	2	2	2		
4	X0P-87153-01	COVER, STATOR	1	1	1		
5	92014–05016	BOLT, BUTTON HEAD	3	3	3		
6	X0P-17510-01	.HOUSING COMP.	1	1	1	 	
7	X0P-15490-00	.COVER ASSY	1	1	1		
8	X0P-17421-11	.AXLE, DRIVE	1	1	1		
9	93210-22010	O-RING	1	1	1		
10	99009–24800	CIRCLIP	1	1	1		
11	90206–24001	.WASHER, WAVE	1	1	1	 	
12	X0P-17062-00	.TORQUE SENSOR ASSY	1	1	1		
13	X0P-16180-00	.ONE WAY BOSS COMP.	1	1	1		
14	X0P-16570-10	.CLUTCH BOSS ASSY	1	1	1		
15	93210-32006	O-RING	1	1	1		
16	99009–24800	CIRCLIP		1	1	 	
17	93410–22098	CIRCLIP	1	1	1		
18	X0P-17840-10	.DRIVEN GEAR ASSY	1	1	1		
19	X1R-17524-00	HOLDER	1	1	1		
20	90105-05029	.BOLT, FLANGE	5	5	5		
21	X1R-86171-00	.WIRE, LEAD 1	1	1	1	 	
22	X1V-86172-00	.WIRE, LEAD 2	1	1	1		
23	X0P-86173-00	.WIRE, LEAD 3	1	1	1		
24	X0P-86174-00	.WIRE, LEAD 4	1	1	1		
25	X0P-86175-00	.WIRE, LEAD 5	1	1	1		
26	X0P-17822-01	.HOLDER, SENSOR	1	1	1	 	
27	90164–03009	.SCREW, TAPPING	4	4	4		



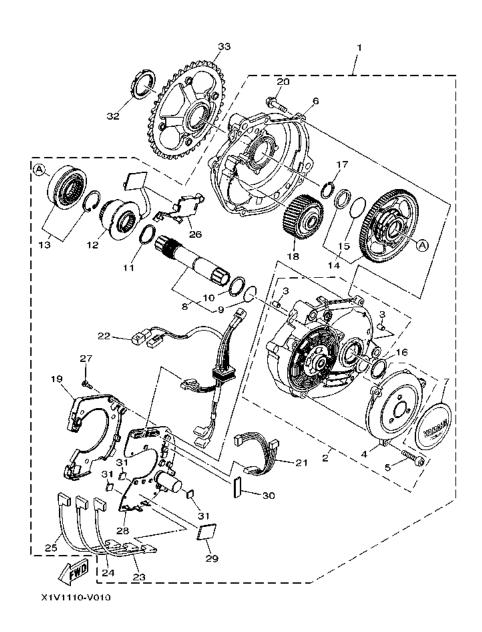


FIG.	1	POWER UNIT
I IM.		

REF. PART NO.	DESCRIPTION	X1V1	X1V2	X1V3		REMARKS
28 X1V-86212-11	.CONTROLLER ASSY	1	1	1		
29 X0P-8A8B0-10	.SHEET	1	1	1		
30 X0P-8A8B1-10	.SHEET 1	1	1	1		
31 X0P-8A8B2-10	.SHEET 2	3	3	3		
32 X0P-17463-00	NUT, LOCK	1	1	1		
33 X1V–E7452–00	SPROCKET, DRIVE	 1	1	1	 	

20

REF. NO. PART NO. DESCRIPTION 1 X1V-F1110-00-0X FRAME COMP. ------

FIG. 2 FRAME

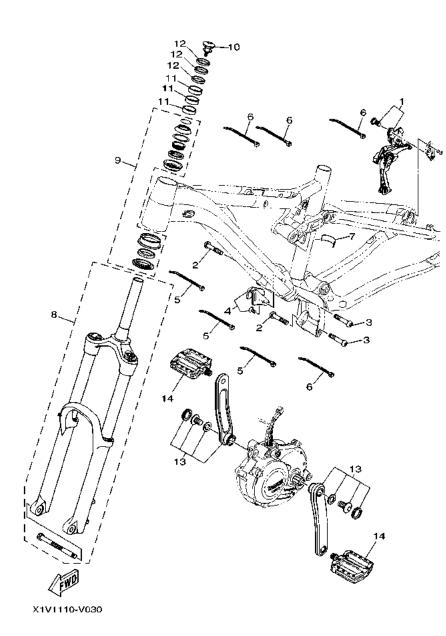
			1				
	X1V-F1110-10-0X	FRAME COMP.		1			
	X1V-F1110-20-0X	FRAME COMP.			1		
2	X1V-F2104-00-P0	RR. UPR. ARM COMP., 1	1	1	1		BNM8 FOR DPBM1C
3	X1V-F2106-00-P0	RR. LWR. ARM COMP., 1	1	1	1		FOR DPBM1C
4	X1V–F1549–00	WASHER	6	6	6	 	
5	X1V-F217A-00	ARM, RELAY	1	1	1		
6	X1V-F2176-00	BEARING	6	6	6		
7	X1V-F11C8-00	SCREW 4	1	1	1		
8	X1V-F1244-00	NUT	1	1	1		
9	X1V–F2125–10	BOLT	4	4	4	 	
10	X1V–F1791–00	NUT	1	1	1		
11	X1V-F2241-00	BOLT 1	1	1	1		
12	X1V-F2149-00	WASHER	2	2	2		
13	X1V-F11C1-00	BEARING	2	2	2		
14	X1V-F11C6-10	SCREW 2	1	1	1	 	
15	X1V-F114D-00	BRACKET DERAILLER, REAR	1	1	1		
16	X1V-F112K-00	BRACKET 5	1	1	1		
17	X1V-F11C5-00	SCREW 1	1	1	1		
18	X1V-F117F-00	COVER	1	1	1		
19	X1V–F117M–00	COVER 2	1	1	1	 	
20	X1V-F11C6-00	SCREW 2	1	1	1		
21	X1V-F2149-00	WASHER	2	2	2		
22	X1V-F118E-00	EMBLEM 1	1	1	1		
		-					

X1V1 X1V2 X1V3

1

REMARKS

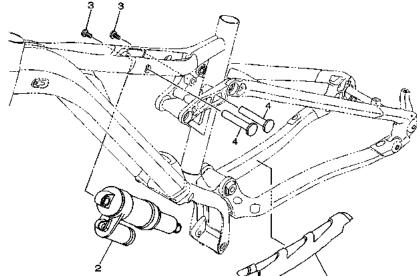




REF. NO.	PART NO.	DESCRIPTION	X1V1	X1V2	X1V3			REMARKS
1 X1V	/-F535B-00	REAR DERAILLER	1	1	1			
2 X1M	<i>I</i> -F2125-00	BOLT	2	2	2			
3 X1M	<i>I</i> -F2125-10	BOLT	2	2	2			
4 X1V	/-F2187-00	GUIDE, CHAIN	1	1	1			
5 X1N	M-F1999-00	CLAMP, WIRE HARNESS	3	3	3			
6 X0N	V–F1999–00	CLAMP, WIRE HARNESS	4	4	4			
7 X1N	<i>I</i> –H4306–00	LABEL, CAUTION	1	1	1			
8 X1V	/-F3780-00	FORK COMP. 1	1					ROCKSHOX YARI
X1V	/-F3780-10	FORK COMP. 1		1				ROCKSHOX YARI
X1V	/-F3780-20	FORK COMP. 1			1			ROCKSHOX YARI
9 X1V	/–F341A–00	STEERING SET	1	1	1			
10 X0N	V-F287K-10	CAP ASSY	1	1	1			
11 X0N	V-F3363-00	COLLAR 1	3	3	3			
12 X0N	V-F3364-00	COLLAR 2	3	3	3			
13 X1V	/-F781A-00	CRANK SET	1	1	1			
14 X1V	/–F785A–00	PEDAL SET	1	1	1			
			ļ					

FIG. 3 FRAME 2

REF. PAF NO.	RT NO.	DESCRIPTION			X1V3		REMARKS
1 X1V-F2825	-00	PROTECTOR 1			1 1		
2 X1V–F3302	-00	CUSHION ASSY		1	1 1		ROCKSHOX SDLX SE
3 X1V–F3346	-00	BOLT 1	:	2	2 2		
4 X1V–F2251	-00	NUT 1	:	2	2 2		
				_			
				-+		+	
						ļ	





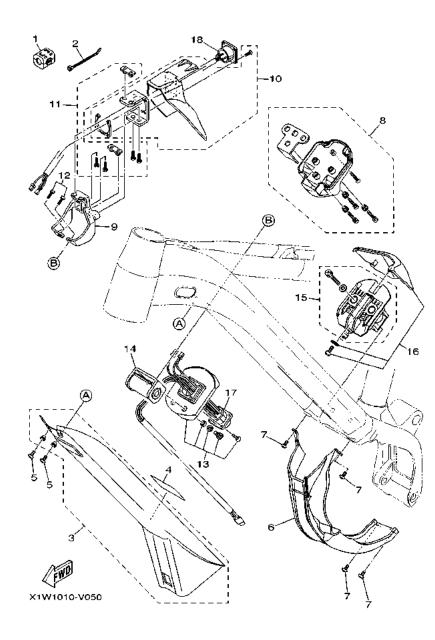


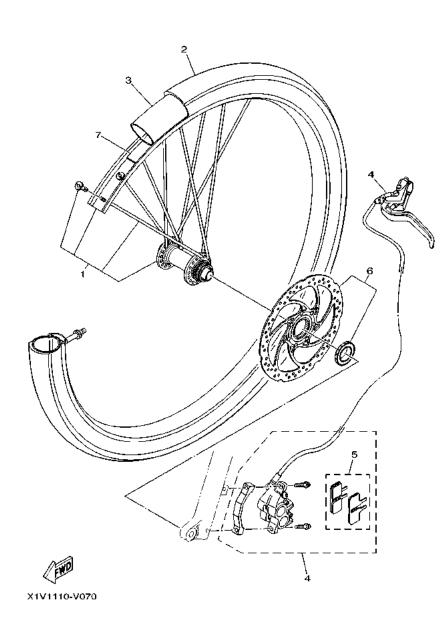
FIG. 5 SIDE COVER

REF. PART NO.	DESCRIPTION	X1V1	X1V2	X1V3	REMARKS
1 X1V-HA900-00	CORE	1	-	1	
2 X1M-F1999-00	CLAMP, WIRE HARNESS	1	1	1	
3 X1V-F198F-00	COVER 1	1	1	1	
4 X1V-F1696-00	LABEL, CAUTION	1	1	1	
5 X1V-F1722-00	BOLT 2	2	2	2	
6 X1V-F198G-00	COVER 2	1	1	1	 ++
7 X1M-F1738-00	BOLT	4	4	4	
8 X1V-F3438-00	CAP, END	1	1	1	
9 X1V-F113N-00	BRACKET, INNER 1	1	1	1	
10 X1V-F17M0-00	TOP COVER KIT	1	1	1	
11 X1V–F174U–00	BOLT NUT SET	1	1	1	
12 X1V-F1738-00	BOLT	1	1	1	
13 X1V-F124E-00	COVER, BATTERY	1	1	1	
14 X1V-F199G-00	BRACKET, BATTERY	1	1	1	
15 X1V-F472A-00	SUPT. ,BATTERY	1	1	1	
16 X1V–F198J–00	COVER 3	1	1	1	 ++
17 X1R-87234-30	PLUG, D.C.RECEPTACLE	1	1	1	
18 X1R-87214-20	RECEPTACLE COMP.	1	1	1	
			+		 <u> </u>
				L	

2. n Ta ሐ ZP X1W1010-V060

REF. NO.	PART NO.	DESCRIPTION	X1V1	X1V2	X1V3		REMARKS
1 X1V	/-F4910-00	SADDLE ASSY	1				
2 X1V	/-F4921-00	PILLAR, SEAT	1	1			
X1V	/-F4921-10	PILLAR, SEAT			1		
3 X1V	/ - F4717–00	BOLT, SEAT FITTING	1	1	1	 	
				+		 	
				+		 	

FIG. 6 SEAT & CARRIER



PART NO.	DESCRIPTION	X1V1	X1V2	X1V3			REMARKS
–F5100–00	WHEEL ASSY		1	1			
–F510S–00	TIRE	1	1	1			
–F510T–00	TUBE	1	1	1			
–F510E–00	BRAKE ASSY	1	1	1			
–F5130–00	.BRAKE SHOE COMP.	1	1	1			
–F582T–00	DISC, BRAKE (LEFT)	1	1	1			
–F511D–00	TAPE,RIM	1	1	1			
			+	+			
			+	+			
	-F5100-00 -F510S-00 -F510T-00 -F510E-00 -F5130-00 -F582T-00	-F5100-00 WHEEL ASSY -F510S-00 TIRE -F510T-00 TUBE -F510E-00 BRAKE ASSY -F5130-00 .BRAKE SHOE COMP. -F582T-00 DISC, BRAKE (LEFT)	-F5100-00 WHEEL ASSY 1 -F510S-00 TIRE 1 -F510T-00 TUBE 1 -F510E-00 BRAKE ASSY 1 -F5130-00 .BRAKE ASSY 1 -F5130-00 .BRAKE SHOE COMP. 1 -F582T-00 DISC, BRAKE (LEFT) 1	F5100-00 WHEEL ASSY 1 1 F510S-00 TIRE 1 1 F510T-00 TUBE 1 1 F510E-00 BRAKE ASSY 1 1 F5130-00 .BRAKE SHOE COMP. 1 1 F582T-00 DISC, BRAKE (LEFT) 1 1	× ×	F5100-00 WHEEL ASSY 1 1 1 1 F510S-00 TIRE 1 1 1 1 F510T-00 TUBE 1 1 1 1 F510E-00 BRAKE ASSY 1 1 1 1 F5130-00 .BRAKE SHOE COMP. 1 1 1 F582T-00 DISC, BRAKE (LEFT) 1 1 1	F5100-00 WHEEL ASSY 1

FIG. 7 FRONT WHEEL

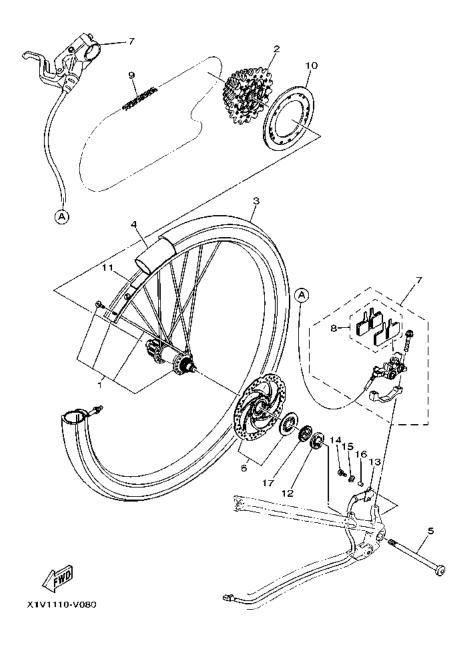


FIG. 8 REAR WHEEL

REF. NO.	PART NO.	DESCRIPTION	X1V1	X1V2	X1V3		REMARKS
1 X1\	V-F5300-00	REAR WHEEL ASSY	1				
2 X1	V-F5410-00	RR. WHEEL SPROCKET COMP.	1	1	1		
3 X1\	V-F510S-00	TIRE	1	1	1		
4 X1\	V-F510T-00	TUBE	1	1	1		
5 X1\	V-F533B-00	THROUGH AXLE BOLT ASSY.,RR.	1	1	1		
6 X1\	V–F582T–10	DISC, BRAKE (LEFT)	1	1	1		
7 X1\	V-F5701-00	REAR BRAKE ASSY	1				
X1\	V–F5701–10	REAR BRAKE ASSY		1	1		
8 X1\	V–F5130–00	.BRAKE SHOE COMP.	1	1	1		
9 X1	M-F53C0-40	CHAIN	1	1	1		
10 X1	V–F531C–00	PROTECTOR, SPOKE	1	1	1		
11 X1V	V–F511D–00	TAPE,RIM	1	1	1		
12 X1\	V-8352Y-00	MAGNET COMP.	1	1	1		
13 X1	M-81670-00	PICK-UP ASSY	1	1	1		
14 913	317–03012	BOLT,HEX.SOCKET HEAD	1	1	1		
15 929	907–03200	WASHER	1	1	1		
16 X01	N-83522-00	COLLAR	1	1	1		
17 X1	M-85557-00	HOLDER	1	1	1		

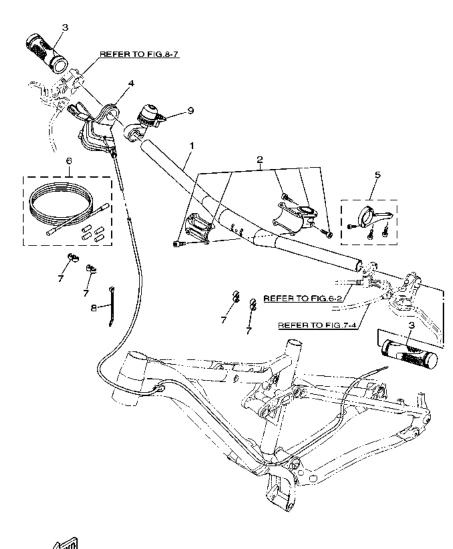
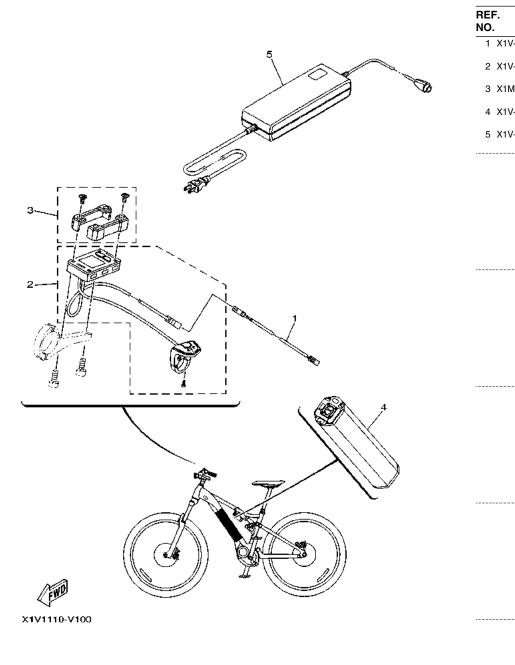


FIG. 9 STEERING HANDLE & CABLE

EF. D.	PART NO.	DESCRIPTION	X1V1	X1V2	X1V3		REMARKS
X1V	′–F6112–00	BAR, HANDLE	1				
2 X1V	′–F6126–00	STEM, HANDLE	1	1	1		
3 X1N	I-F6201-00	GRIP SET	1	1	1		
4 X1V	′–F6411–00	SHIFT LEVER ASSY	1	1	1		
5 X1V	′–F4881–00	BRKT., METER	1	1	1		
6 X1V	′–F632K–00	WIRE, OUTER 1	1	1	1	 	
7 XON	I-F6392-00	CLIP, CABLE 2	4	4	4		
8 X1N	1–F1999–00	CLAMP, WIRE HARNESS	1	1	1		
9 XON	I–H3382–10	BELL	1	1	1		
					+	 	
				+	+	 † †	



10 ELECTRI	CAL 1					
PART NO.	DESCRIPTION	X1V1	X1V2	X1V3		
V-81515-00	LEAD WIRE ASSY	1	1	1		
V-83500-00	METER ASSY	1	1	1		
M-87278-00	COVER, METER	1	1	1		
V-82110-00	BATTERY ASSY	1	1	1		
V-8210C-00	BATTERY CHARGER ASSY	1	1	1		

REMARKS

FIG. 1

	REF. PART NO.	DESCRIPTION	X1V1	X1V2	X1V3	REMARKS
	1 X0N-H4323-00	REFLECTOR	2	2	2	
2	2 X1V-H5110-00	FRONT REFLECTOR ASSY	1	1	1	
	3 X0N-H5140-10	REAR REFLECTOR ASSY	1	1	1	
				+		
				+		
All T						
A STATE AND A STAT						
X1W1010-V110						
				1	††	 *

FIG. 11 ELECTRICAL 2

NUMERICAL INDEX

PART NO.	REF. NO.	PART NO.	REF. NO.	PART NO.	REF. NO.	PART NO.	REF. NO.	PART NO.	REF. NO.	PART NO.	REF. NO.
X0P-15490-00	1 - 7	X1V-F1244-00	2 - 8	X1V-F510E-00	7 - 4						
X0P-16180-00	1 – 13	X1V-F124E-00	5 - 13	X1V-F510S-00	7 – 2						
X0P-16570-10	1 - 14	X1V–F1549–00	2 - 4		8 - 3						
X1V-17061-11	1 – 1	X1V-F1696-00	5 - 4	X1V–F510T–00	7 - 3						
X0P-17062-00	1 – 12	X1V-F1722-00	5 – 5		8 - 4						
X0P-17421-11	1 – 8	X1M–F1738–00	5 – 7	X1V–F511D–00	7 – 7						
X0P-17463-00	1 – 32	X1V-F1738-00	5 - 12		8 – 11						
X0P-17510-01	1 – 6	X1V-F174U-00	5 – 11	X1V–F5130–00	7 - 5						
X1R-17524-00	1 - 19	X1V-F1791-00	2 - 10	X414 E5000 00	8 - 8						
X0P-17822-01	1 - 26	X1V-F17M0-00	5 - 10	X1V-F5300-00	8 - 1						
X0P–17840–10 X1V–81515–00	1 – 18 10 – 1	X1V–F198F–00 X1V–F198G–00	5 - 3 5 - 6	X1V–F531C–00 X1V–F533B–00	8 - 10 8 - 5						
X1V-81515-00 X1M-81670-00	8 – 13	X1V-F198G-00 X1V-F198J-00	5 - 6 5 - 16	X1V-F535B-00 X1V-F535B-00	3 - 5 3 - 1						
X0P-81890-10	1 - 2	X0N-F1999-00	3 - 6	X1V=F53C0=40	8 - 9						
X1V-8210C-00	10 - 5	X1M-F1999-00	3 - 5	X1V-F5410-00	8 - 2						
X1V-82110-00	10 - 4	XIII 1 1000 00	5 - 2	X1V-F5701-00	8 - 7						
X1V-83500-00	10 - 2		9 - 8	X1V–F5701–10	8 - 7						
X0N-83522-00	8 - 16	X1V–F199G–00	5 - 14	X1V-F582T-00	7 - 6						
X1V-8352Y-00	8 - 12	X1V-F2104-00-P0	2 - 2	X1V-F582T-10	8 - 6						
X1M-85557-00	8 - 17	X1V-F2106-00-P0	2 - 3	X1V-F6112-00	9 - 1						
X1R-86171-00	1 – 21	X1M–F2125–00	3 - 2	X1V-F6126-00	9 - 2						
X1V-86172-00	1 – 22	X1M–F2125–10	3 - 3	X1M–F6201–00	9 - 3						
X0P-86173-00	1 – 23	X1V–F2125–10	2 - 9	X1V–F632K–00	9 - 6						
X0P-86174-00	1 – 24	X1V–F2149–00	2 - 12	X0N-F6392-00	9 - 7						
X0P-86175-00	1 – 25	V414 F0170 00	2 – 21	X1V-F6411-00	9 - 4						
X1V-86212-11	1 – 28	X1V-F2176-00	2 - 6	X1V-F781A-00	3 - 13						
X0P–87153–01 X1R–87214–20	1 – 4 5 – 18	X1V–F217A–00 X1V–F2187–00	2 - 5 3 - 4	X1V–F785A–00 X0N–H3382–10	3 - 14 9 - 9						
X1R-87234-30	5 – 18 5 – 17	X1V-F2241-00	3 – 4 2 – 11	X1M-H4306-00	3 - 3 3 - 7						
X1M-87278-00	10 - 3	X1V-F2251-00	4 - 4	X0N-H4323-00	11 - 1						
X0P-8A8B0-10	1 – 29	X1V-F2825-00	4 – 1	X1V-H5110-00	11 – 2						
X0P-8A8B1-10	1 - 30	X0N-F287K-10	3 - 10	X0N-H5140-10	11 - 3						
X0P-8A8B2-10	1 – 31	X1V-F3302-00	4 - 2	X1V-HA900-00	5 - 1						
X1V-E7452-00	1 – 33	X1V-F3346-00	4 - 3	90105-05029	1 - 20						
X1V-F1110-00-0X	2 – 1	X0N-F3363-00	3 - 11	90164-03009	1 – 27						
X1V–F1110–10–0X	2 – 1	X0N-F3364-00	3 – 12	90206-24001	1 – 11						
X1V-F1110-20-0X	2 – 1	X1V–F341A–00	3 - 9	91317-03012	8 - 14						
X1V-F112K-00	2 - 16	X1V-F3438-00	5 - 8	92014-05016	1 – 5						
X1V-F113N-00	5 - 9	X1V-F3780-00	3 - 8	92907-03200	8 - 15						
X1V-F114D-00	2 - 15	X1V-F3780-10	3 - 8	93210-22010	1 - 9						
X1V–F117F–00 X1V–F117M–00	2 – 18 2 – 19	X1V–F3780–20 X1V–F4717–00	3 - 8 6 - 3	93210–32006 93410–22098	1 – 15 1 – 17						
X1V-F118E-00	2 - 19 2 - 22	X1V–F4717–00 X1V–F472A–00	6 – 3 5 – 15	93410-22098 93606-10227	1 - 17 1 - 3						
X1V-F116E-00 X1V-F11C1-00	2 - 22 2 - 13	X1V-F4881-00	3 - 15 9 - 5	99009-24800	1 - 3						
X1V-F11C5-00	2 - 13 2 - 17	X1V-F4910-00	3 - 3 6 - 1	55005-2 1 000	1 – 16						
X1V-F11C6-00	2 - 20	X1V-F4921-00	6 - 2		0						
X1V-F11C6-10	2 - 14	X1V-F4921-10	6 - 2								
X1V-F11C8-00	2 - 7	X1V-F5100-00	7 – 1								